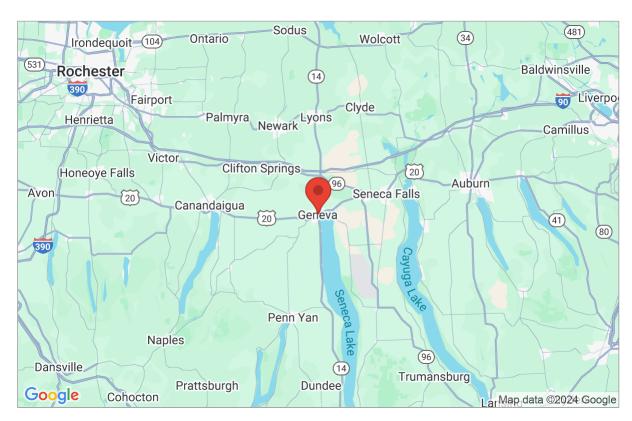


New York Ground Snow Load Report




Site Data and Search Results

Latitude: 42.8675 Longitude: -76.9843 Elevation: 473.3 ft

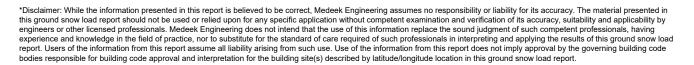
Geolocation: 111 Castle St, Geneva, NY 14456, USA

Zone: 40 psf

 $(473.3 \text{ ft.} \le 1000 \text{ ft.})$ $P_g = P_o = 40 \text{ psf}$



**When using Figure 1608.2 for sites at elevations above 1,000 feet (304 m), the ground snow load shall be increased from the mapped value by 2 psf (0.095 kN/m2) for every 100 feet (30.48 m) above 1,000 feet (304 m). Site-specific case studies may be made in lieu of snow loads in Figure 1608.2 or ASCE 7-16.



Subject	Customer	Location			Job No.
Ground Snow Load					2024B286
Engr.					Rev.
N. Wilkerson	MEDEEK ENGINE		written consent of	-	
Date 12/12/2024	3050 State Route 109 Copa ph. (425) 652-4188 www.n	is Beach, WA 98535 nedeek.com			Page 1
	Copyright © 2024				

